Milono WIFI Thermostat Installation

Installation Guide

Contents

Safety & General Information Page - 2

Installation Page - 2/3

Product Information Page - 4

Aftercare & Recycling Page - 4

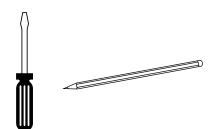
Your Guarantee Page - 4

Please read carefully...

- This product is only suitable for use electric radiators and underfloor heating up to 16 Amp.
- Do not throw away packaging until you have located and confirmed that you have all included parts and the product is in good condition.
- Check the device for damage before installation.
- If the device is found to be damaged it should not be used.
- Do not let children operate the device without supervision of an adult.
- X This thermostat has no serviceable parts, never dismantle the element as this will invalidate the warranty and could lead to injury.

Installation

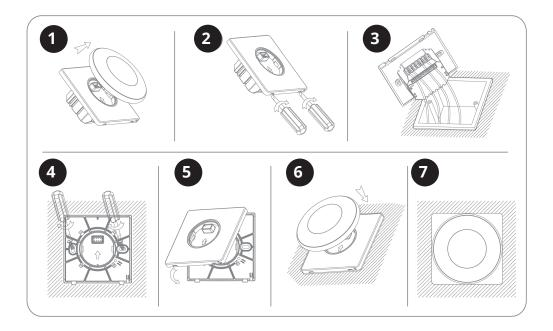
Tools required for installing:



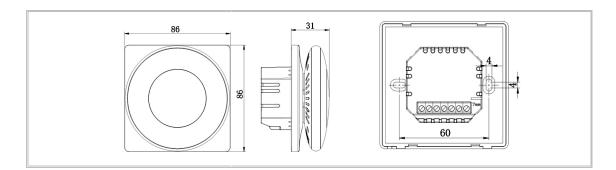
Installation Safety Information

- Always disconnect the power before installing or removing the thermostat. This
- The thermostat must be installed by a qualified or fully competent person.
- / The thermostat should only be connected to a power outlet in good condition.
- All local electrical regulations must be adhered to when installing the thermostat.

Thermostat Installation

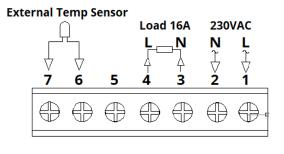


Dimension (mm)



Electrical Installation



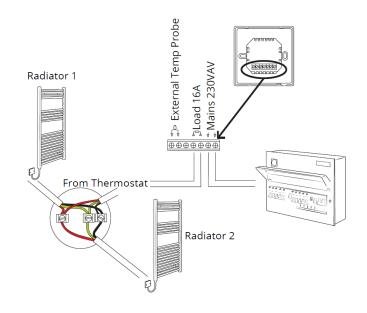


Main Connection

Brown (Live) - Connection to number 1 (L) Blue (Neutral) - connection to number 2 (N) Load Live (Brown) - connection to number 4 (L)

Blue Neutral - Connection to number 3 (N)

External Temp Sensor - Connection to 6 & 7



3

Product Information

Voltage	230V, 50/60Hz	Backlight	Colour
Load Current	16A Max	Sensor	NTC3950, 10Kohms at 25° C
Temp. Setting Range	5~80 ℃	Accuracy	±0.5℃
Ambient	0~50 ℃	Protection Class	IP30
Relative Humidity	85%	Housing ABS	S to UL94-5 fire retardant plastic

Aftercare

Clean any marks with a soft dry or damp cloth, for stubborn stains please clean with mild soapy water and dry with a soft cloth. DO NOT use abrasive or acidic cleaners, if you are unsure, please contact us first.

Your Guarantee

- This product is covered by a 2 year guarantee.
- The guarantee starts from the date of purchase.
- The guarantee covers you against issues caused as a result of manufacturing related issues, it does not apply to issues that are found to be a result of poor installation.
- Labour costs for installation of the product are not covered under this warranty.

Recycling and Disposal

Please recycle the packaging in accordance with your local government regulations on waste handling, and follow the same advice at the end of the products life. Do not recycle the element in your general waste.

Product - ABS.

Packaging - Cardboard.

Contact us

Unit 1 & 2 Dawson Ct

Burnley

Lancashire

BB11 5UB

4